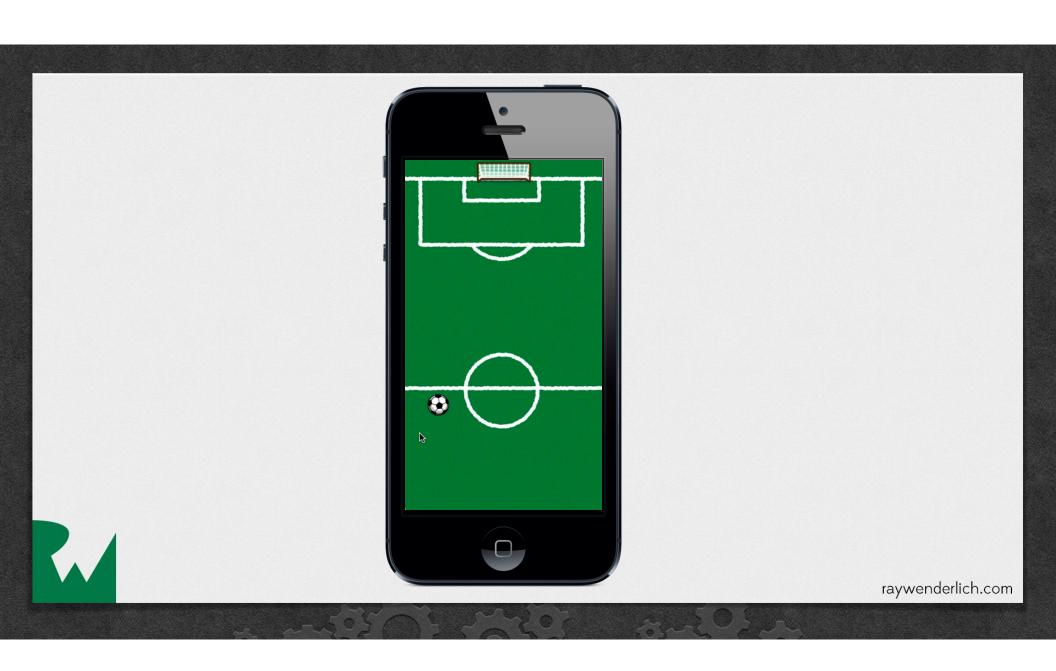
iOS Animation with Swift

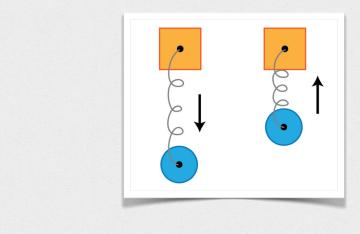
Part 17: Pop Spring Animations

raywenderlich.com




POPSpringAnimation

let animation = POPSpringAnimation(propertyNamed: kPOPViewCenter)
animation.fromValue = NSValue(CGPoint: CGPoint(x: 160, y: 120))
animation.toValue = NSValue(CGPoint: CGPoint(x: 160, y: 280))
animation.springBounciness = 20
animation.springSpeed = 15

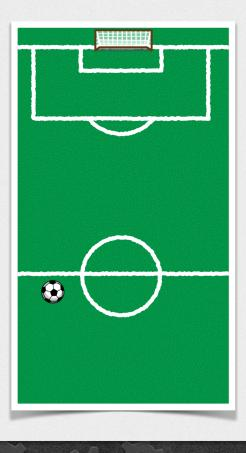


raywenderlich.com

Demo: Spring Animations



Challenge Time!



raywenderlich.com